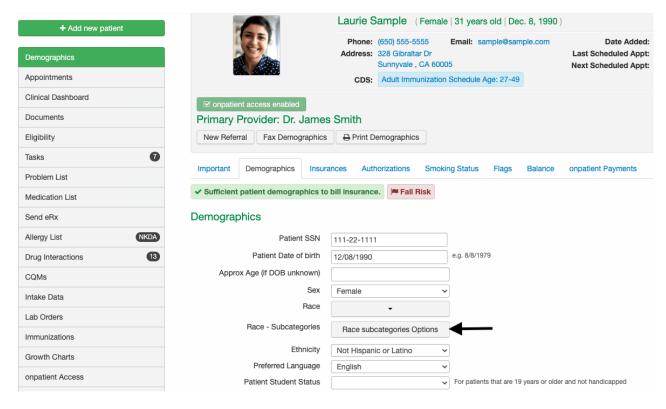
## Adding Race Subcategory to a Patient's Chart

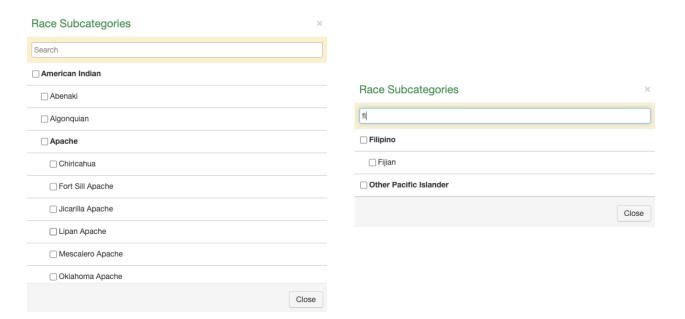
07/08/2024 7:22 pm EDT

You can add detailed self-identifying demographic information for race and ethnicity to a patient's chart. DrChrono offers a comprehensive list based on CDC guidelines.

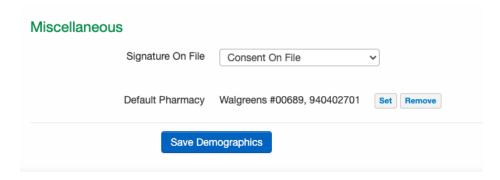
Navigate to the patient's chart and select the **Demographics** tab. Click the **Race Subcategories Options**.



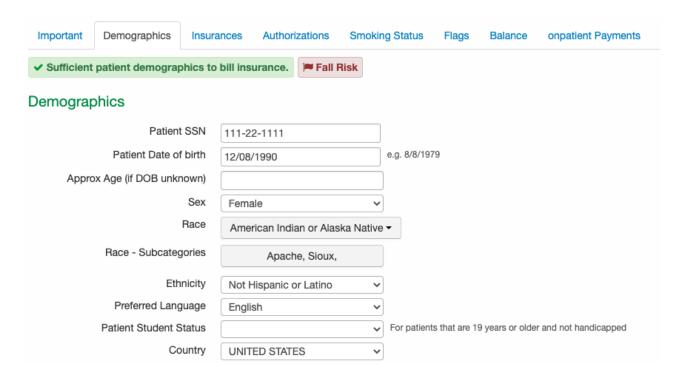
You can scroll or search to find the option(s) in the list.



After selecting the options, scroll down and select Save Demographics.



Once saved, the information will appear in the patient's chart.



This information will also appear in the patient's C-CDA export data.

## **Patient Health Summary**

Patient	Laurie Sample		
Date of birth	December 8, 1990	Sex	Female
Race	American Indian or Alaska Native Apache Sioux Unknown	Ethnicity	Not Hispanic or Latino
Contact info	Primary Home: 328 Gibraltar Dr Sunnyvale, CA 60005, US  Tel (Cell): +1 650-555-5555 Mail: sample@sample.com	Preferred Language	English (en)
		Patient IDs	SAJA000001 2.16.840.1.113883.3.7621 111-22-1111 2.16.840.1.113883.4.1
Document Created	September 28, 2022, 11:15:41, EST		
Care provision	from January 4, 2022, 09:37:00, EST to September 28, 2022, 11:15:41, EST		
Performer (primary care provider)	James Smith		
Author	James Smith		
Contact info	225 Schilling Circle Hunt Valley, MD 21031, US Tel (Work Place): 410-555-5555		
Document maintained by			
Contact info	Work Place: 225 Schilling Circle Hunt Valley, MD 21031, US Tel (Work Place): 410-555-5555		

## **Fable of Contents**

- Allergies, Adverse Reactions, Alerts
   Encounters

