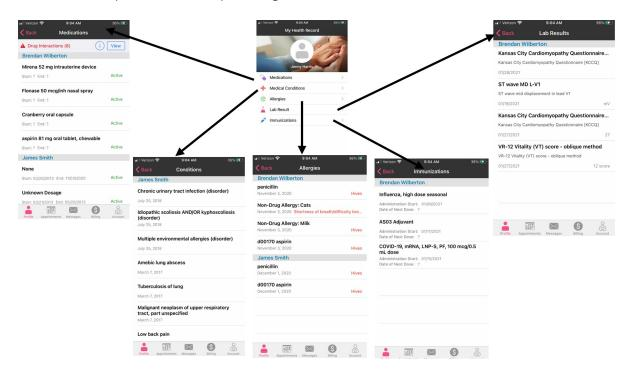
## OnPatient Mobile App Overview and Settings

07/08/2024 7:28 pm EDT

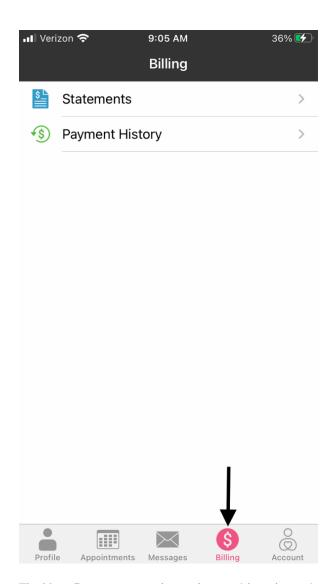
The main profile page gives quick access for patients to health data entered by the provider including:


- Medications
- Medical Conditions
- Allergies
- Lab Results
- Immunizations

Patients can easily access this data by selecting the relevant section.

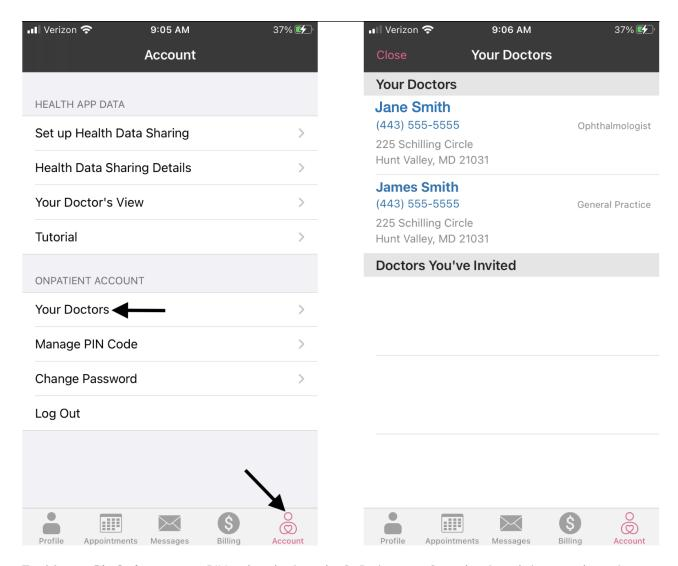


Patients can view statements and payment history under Billing.

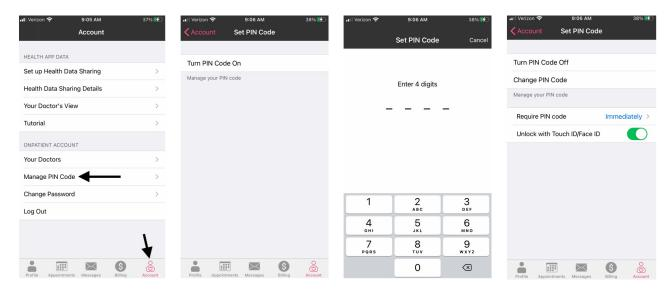




The Your Doctors menu shows the providers the patient is connected to through OnPatient.



Tap Manage Pin Code to set up a PIN code to log in to the OnPatient app. Once the pin code is set up the patient can enable Touch ID/Face ID if available on their device.



Selecting Change Password allows the patient to create a new password for their account.



