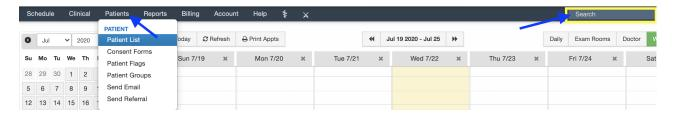
Adding a Referring Provider to a Patient Chart

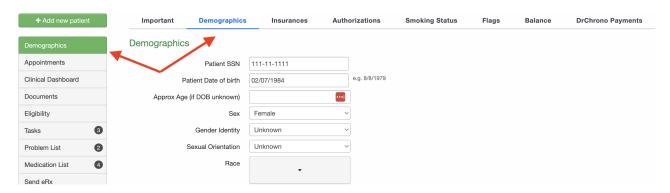
07/08/2024 7:29 pm EDT

Adding a referring provider to a patient chart is easy to do in DrChrono and only takes a few steps.

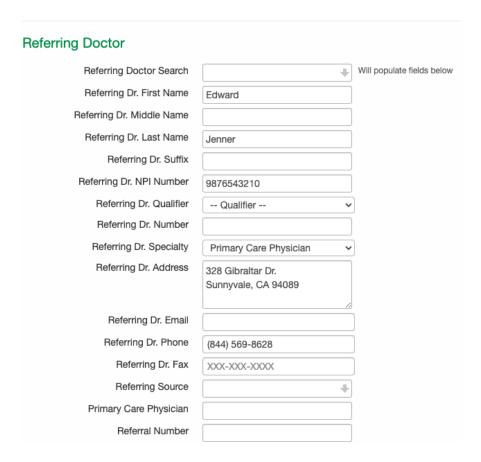
1. Navigate to a patient's chart by going to **Patients > Patient List** and selecting the chart or searching for the patient.



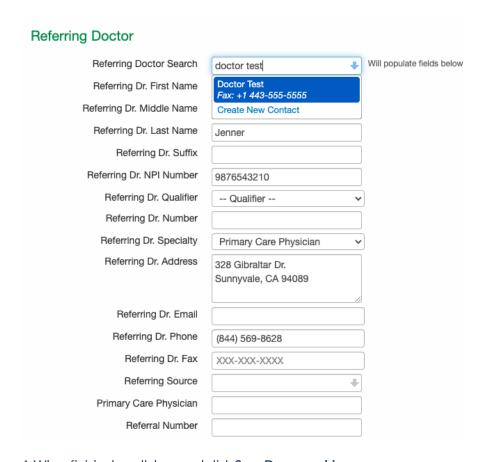
2. Select the **Demographics** tab.



3. Scroll down to the **Referring Doctor** section and enter the information for the provider.



If you have already added the provider as a contact, you can use the **Referring Doctor Search** field to add the existing contact as the referring provider. You can save the referring doctor as a contact by selecting **Create New Contact**.



4. When finished scroll down and click Save Demographics.

