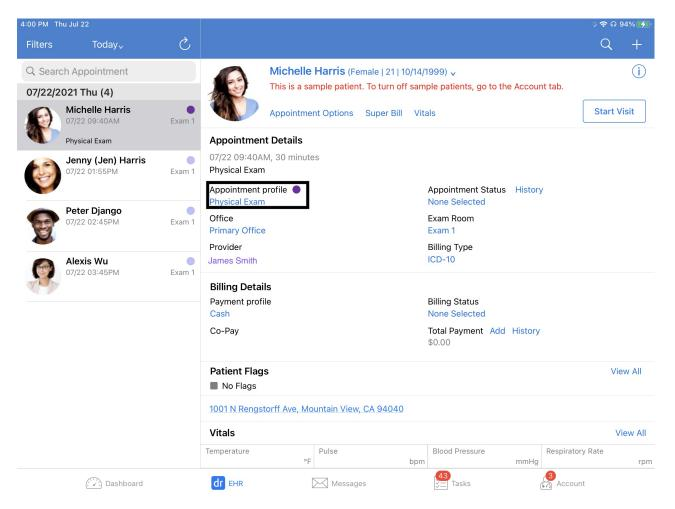
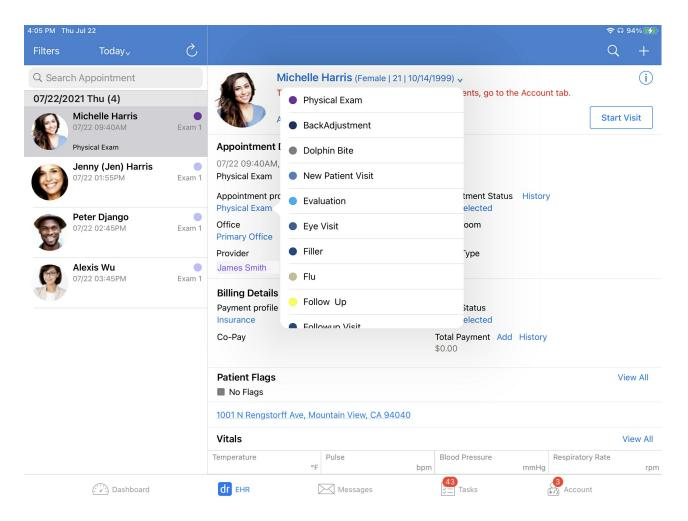
## How do I change an appointment's profile on the iPad?

07/08/2024 7:33 pm EDT

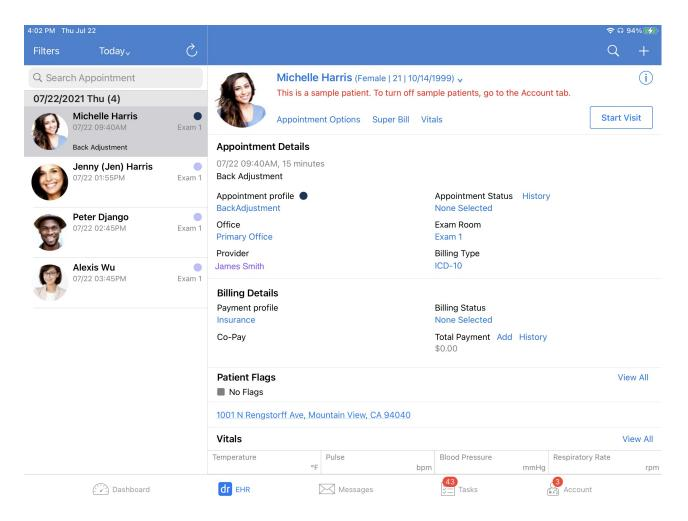
Selecting appointment profiles in the EHR app can be done through your patient's appointment page. On your patient's chart, tap on the **Appointment Profile** selection.



When you tap on the **Appointment Profile** selection, you may select from your existing appointment profiles. Tap on one of these profiles to change which profile is associated with this appointment.



The new profile will replace the previous one. Any setting with the profile will be applied to the appointment.



You can now search for an appointment profile on the iPad. Tap **Appointment Profile** and the following will appear:

