The Many Ways You Can Start Charting

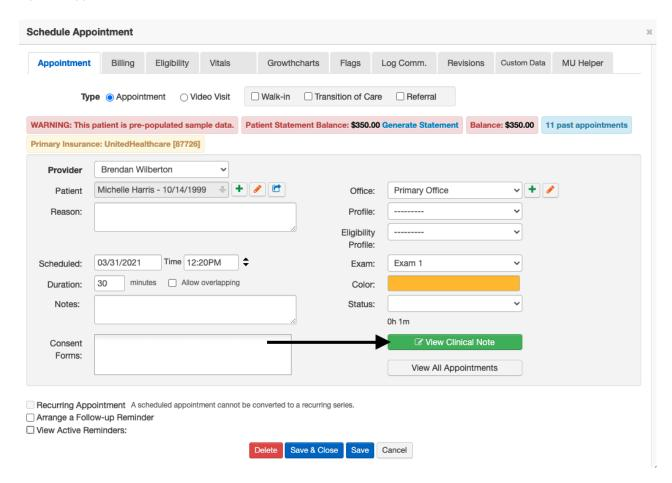
07/08/2024 7:35 pm EDT

We want to make it easy for our providers to start charting a patient's clinical note so we've put it in multiple places so you don't have to navigate away from pages to start charting.

Here's how you can start charting through DrChrono:

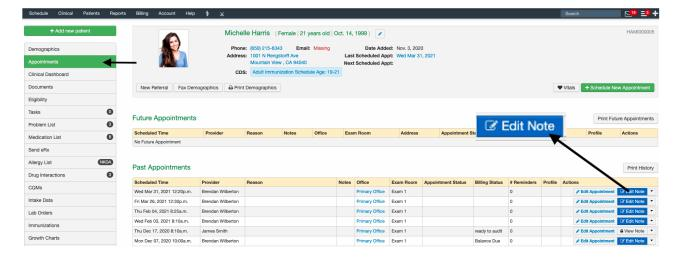
Through the Appointment Screen

Open an appointment window and click View Clinical Note.



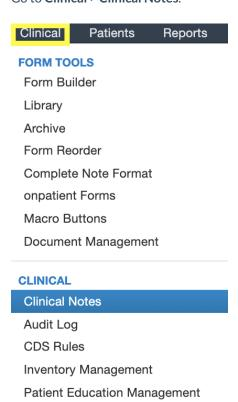
Through the Patient Chart

Navigate to the patient's chart and select the **Appointments** section on the left. Click **Edit Note** next to the appointment for the clinical note you want to open.

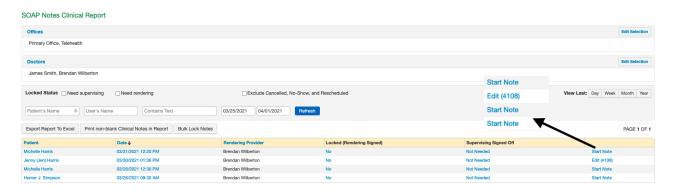


Through the Clinical Note Section

Go to Clinical > Clinical Notes.



Click **Start Note** to begin a new note. Click **Edit Note** to continue with a note that has already been started.



Through the EHR app for iPad and iPhone

Select the desired appointment, and tap Start Visit.

