Healthmonix MIPSpro Procodes

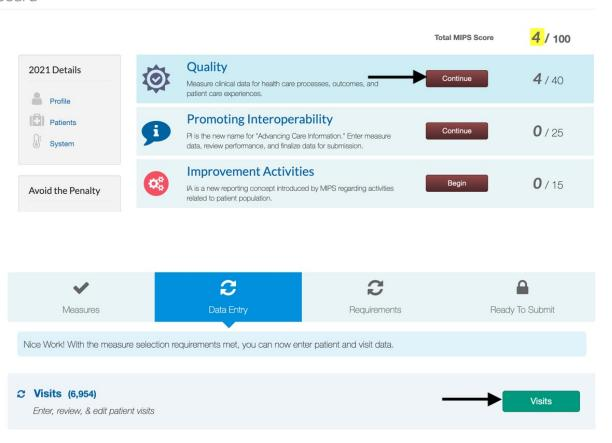
07/08/2024 7:43 pm EDT

Healthmonix MIPSpro created PROcodes to document quality actions or eligibility criteria that do have codes assigned by CMS. PROcodes give you the ability to indicate if a certain eligibility criterion was met or if certain actions were met or not met for measures criteria where CMS has not designated a code like a CPT, ICD-10, or a numerator code. Some measures require one or more PROcodes to determine eligibility or performance.

Attached to this article you can find a spreadsheet of the PROcodes and their associated

1. You can find PROcodes in your Healthmonix MIPSpro account by going to the **Visits** section in the **Quality** section.

Dashboard

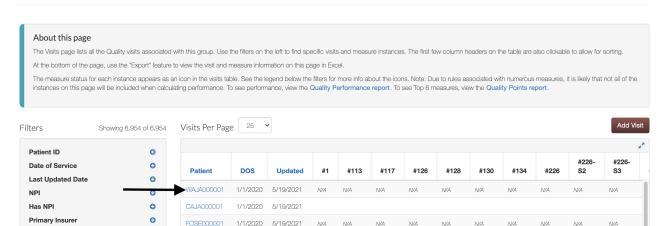


2. Select the patient.

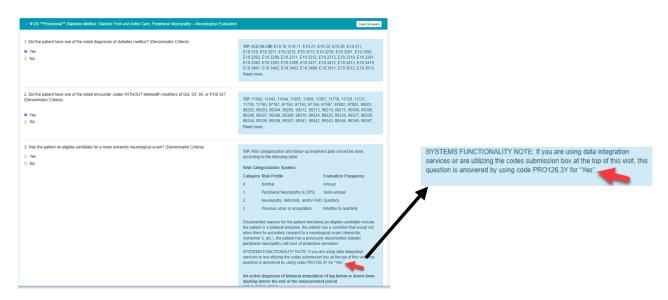
Visits

Add, edit, and review visits.

Secondary Insurer

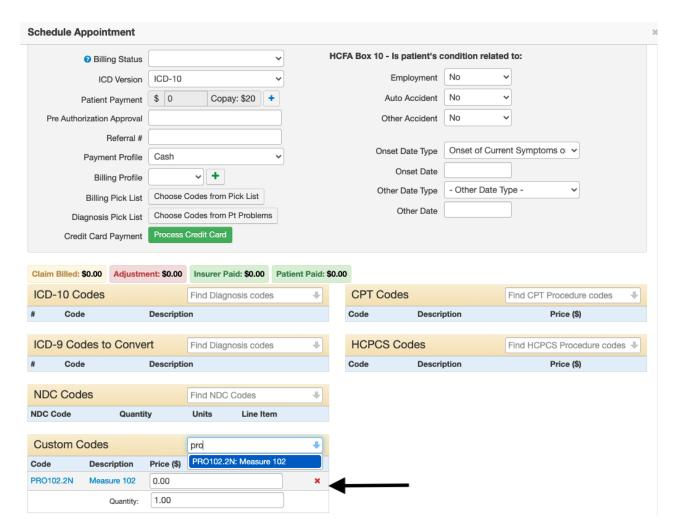


3. Scroll down, and select Read More to view the entire entry, and find the appropriate PROcode for the measure.



PROcodes can be added to DrChrono through **Custom Procedures**. See our article on creating custom procedures here.

Once the codes are in your account you can add them to encounters in the Billing section for the appointment.



You can download the entire PROcodes list below.