How do I setup printing from my iPad?

07/08/2024 7:45 pm EDT

In DrChrono you have the option to print from anywhere you see the menu icon (

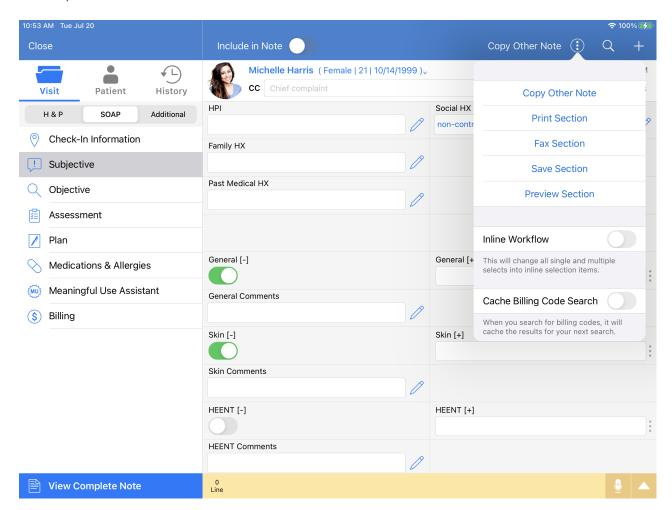


) in the top right of your iPad.

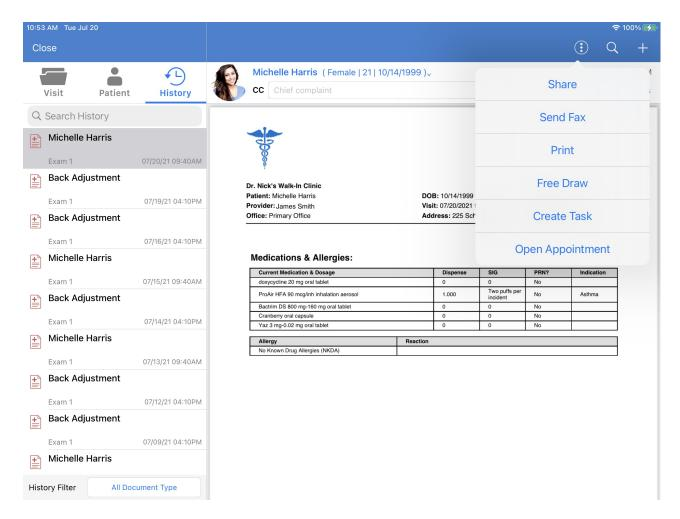
To do this you will need to use an Airprint-compatible printer. You will need to set this up outside of your DrChrono app. To do this please go here and it will take you through the steps to set up printing from your iPad.

Please make sure you are also using our most up-to-date software by going to the App Store on your iPad and checking for updates.

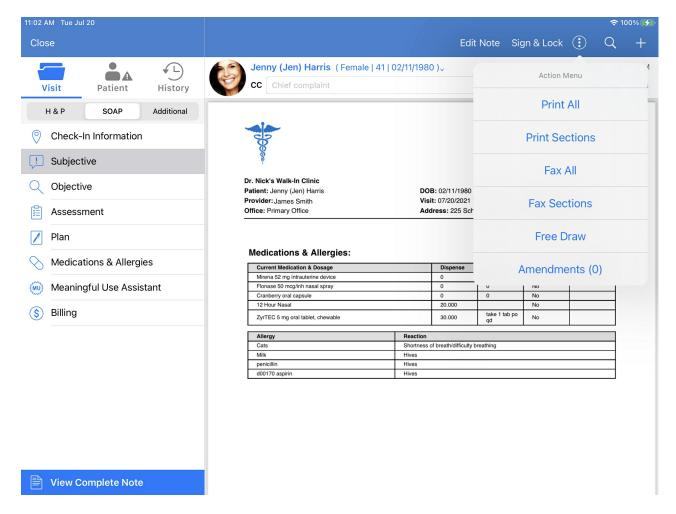
You can print from the clinical note.



You can also print from the patient history.



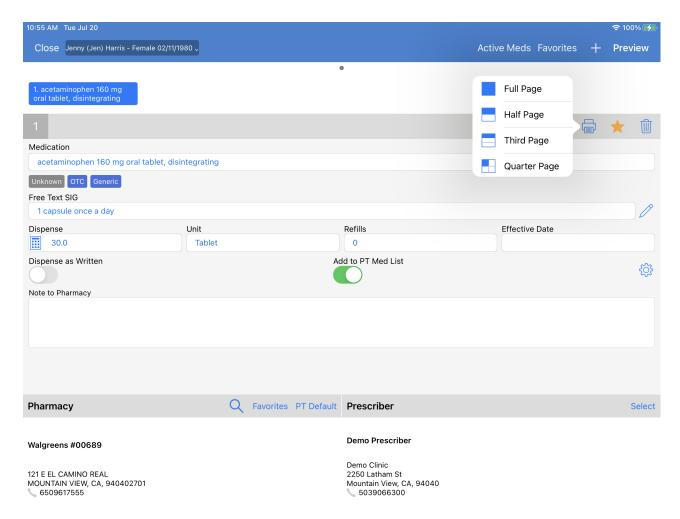
You can also print from the view complete note screen.



If you need to print a prescription from the iPad, select the printer icon (



).



If you are experiencing issues with your iPad not printing, please feel free to contact our support team by going here.