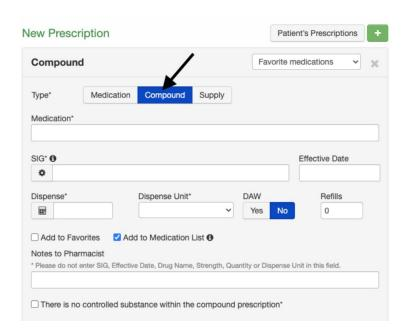
How to prescribe a compound medication for a non-controlled substance

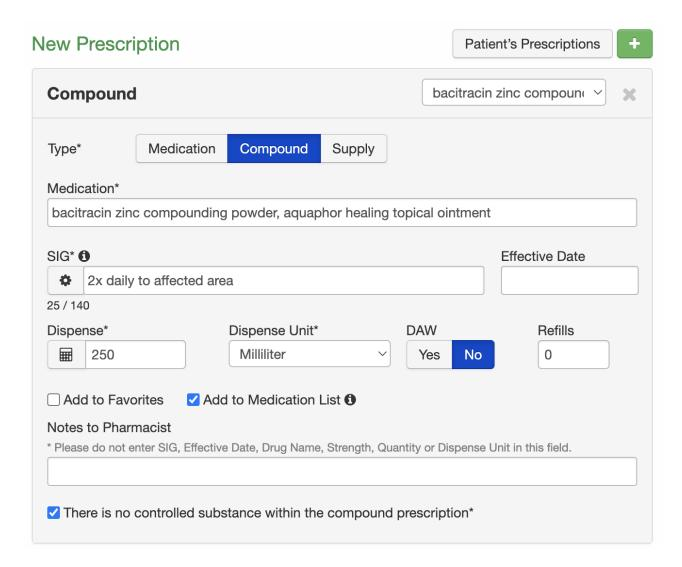
07/08/2024 7:46 pm EDT

You can use the compound medications feature to send electronically or print compound prescriptions.

From the patient chart, select **Send eRx** from the menu on the left and click on **Compound** in the new prescription screen.



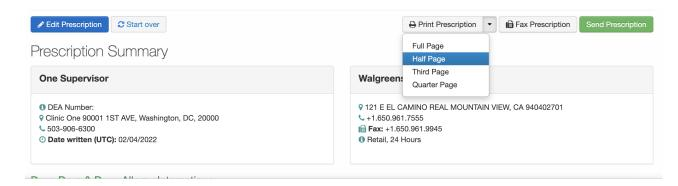
You can then enter the prescription information in the Medication field. Ensure you check the box next to **There is** no controlled substance within the compound prescription.



Scroll down and select Preview Prescription.



Next, you can print the prescription for the patient or send it electronically.



The compound medication will appear in the drug name line on the prescription.

DEA# NPI#

Phone:

Fax:

Walgreens #00689

121 E EL CAMINO REAL

MOUNTAIN VIEW, CA 940402701

Phone: 6509617555 Fax: 6509619945

 Patient Name: Jenny
 Date: 02/07/2022

 DOB: 02/11/1980
 1001 N Rengstorff Ave

 Age: 41
 Mountain View, CA 94040

 Sex: Female
 Phone: (844) 569-8628

 Drug: bacitracin zinc compounding powder, Aquaphor Healing topical ointment

 SIG:
 2x daily to affected area

 Dispense:
 60.000 (sixty)

 Units:
 Milliliter

 Dispense as Written:
 No

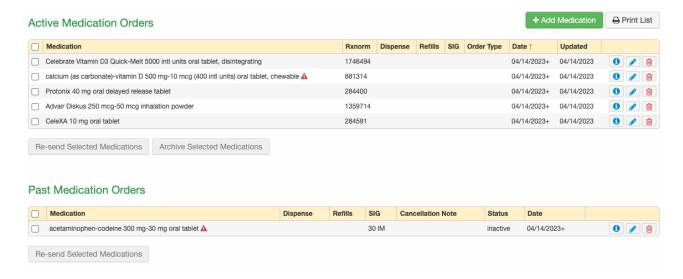
 Refills:
 0

Electronically signed by:

Re-sending Compound Prescriptions

- Like non controlled and controlled medications, users can resend compound orders via
- Medication List
- Active Medication Orders
- Select Order
- Click Re-send Medication Selected Medication

The newly generated medication order will appear in the Active Medication Orders list. The original compound medication order will then show in the Past Medication Orders list with a status of "inactive" and an "end date" of when it was resent.



How to electronically prescribe a compound medication with a controlled substance