How can I print a prescription?

07/08/2024 7:51 pm EDT

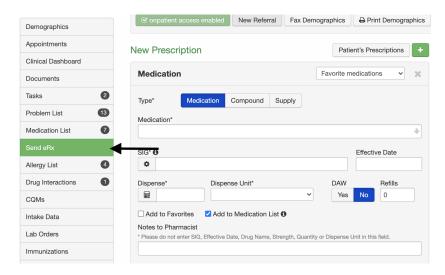
In DrChrono, you can send your prescriptions electronically or by fax. Additionally, you can print the prescription for your patient to take to the pharmacy.

In this article, we will look at:

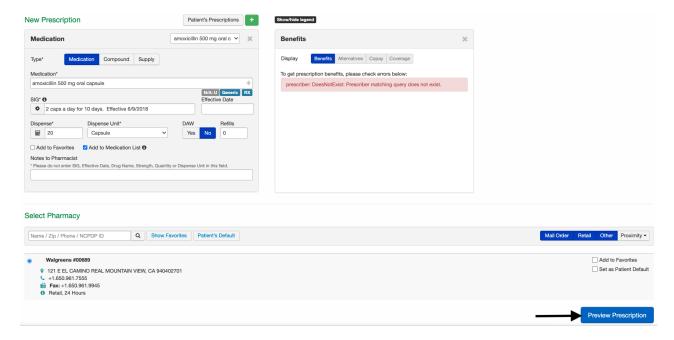
- Printing a prescription normally
- Printing in the event of a failed transmission
- Printing a "copy only" version of a prescription previously sent electronically.

Printing a Prescription

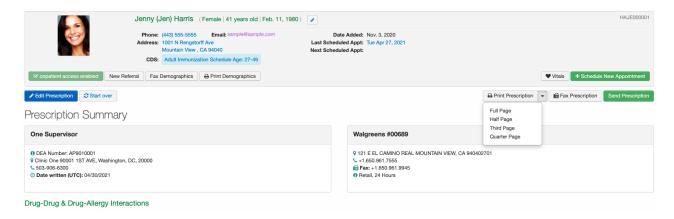
1. Navigate to the **Send eRx** menu in the patient's chart.



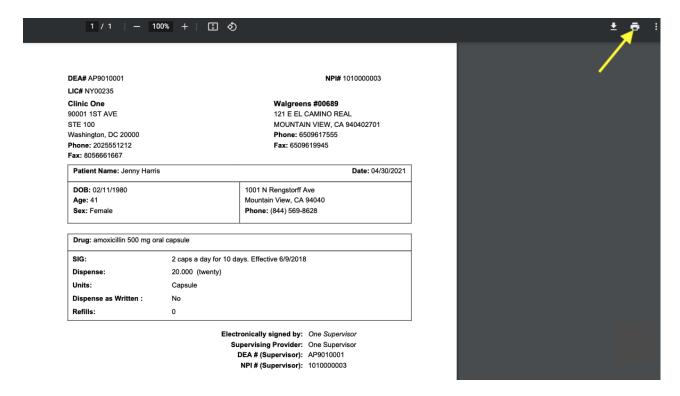
2. Fill out the prescription and select Preview Prescription.



3. Under the **Print Prescription** dropdown, select the page size to print.



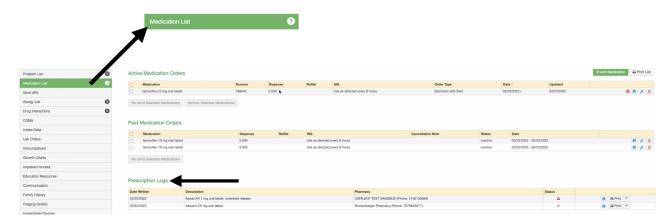
4. Select the option to print.



Printing for a Failed Transmission

In some cases, you may need to print a prescription that did not transmit. For example, the pharmacy you sent the prescription to notifies you that the electronic prescription was not delivered.

Go to the **Prescription Logs** under the **Medication List** section in a patient's chart.



The prescription that failed to send, will be marked with an (



) under the status column. Click Print.




The prescription will have a message on the page that the original transmission failed.

DEA#			
Chronoplex - 2071, EPCS Lane Mountain View, Phone: Fax:	CATALENT TEST SANDBOX 3031 RED LION ROAD PHILADELPHIA, Phone: Fax:		
		Patient Name: Chrissy Bright	Date: 03/23/2022
		DOB: 09/12/2012	1600 Amphitheatre Pkwy
		Age: 9	Mountain View, CA, 94040
		Sex: Female	Phone: (650) 215-6343
Drug: Xanax XR 1 mg oral tablet, extended	release		
SIG:	Use as directed every 6 hours		
Dispense:	2.000 (two)		
Units:	Tablet		
Dispense as Written :	No		
Refills:	0		
Notes:	TEST FOR AUDIT, PLEAE NOT PRESCRIBE		

Electronically signed by: Supervising Provider: DEA # (Supervisor): NPI # (Supervisor):

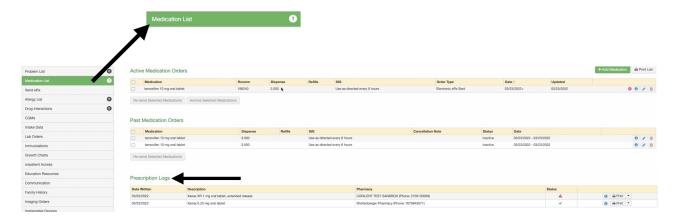
Electronic transmission was attempted to at March 23, 2022, 3:19 p.m. and failed.



Printing a Copy Only of a Prescription

You may need to print a copy of a prescription you have sent for a patient for informational or record-keeping purposes. You can do so in DrChrono and the printout will indicate that it is for informational purposes only and not for dispensing.

Go to the **Prescription Logs** under the **Medication List** section in a patient's chart.



A successfully sent prescription will have a (



) next to it. Click **Print**.



A copy of the prescription can be printed with the message **Copy only-Not valid for dispensing** with the date and time of the original transmission. Print as needed.

DEA# | NPI#

Shollenberger Pharmacy

Chronoplex - 2071, EPCS Lane

2002 S. McDowell Blvd Ext

Phone: Fax:

Phone: Fax:

Patient Name: Chrissy Bright

Date: 03/23/2022

DOB: 09/12/2012 **Age:** 9

Sex: Female

1600 Amphitheatre Pkwy Mountain View, CA, 94040 **Phone:** (650) 215-6343

Drug: Xanax 0.25 mg oral tablet

SIG: Use as directed every 6 hours

Dispense: 2.000 (two Units: Tablet No

 Refills:
 0

 Notes:
 TEST FOR AUDIT, PLEAE NOT PRESCRIBE

Electronically signed by: Supervising Provider: DEA # (Supervisor): NPI # (Supervisor):

Copy only—not valid for dispensing. Electronic transmission was performed at March 23, 2022, 3:16 p.m.

Copy only—not valid for dispensing.

Copy only—not valid for dispensing. Electronic transmission was performed at March 23, 2022, 3:16 p.m.