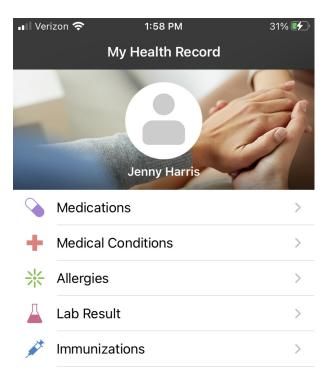

Sharing Health Data from your iPhone

07/08/2024 7:52 pm EDT

You can share the health data on your iPhone with your provider. This data will sync into the 30-day snapshot in your health record for your provider to view.

1. Navigate to the **Account** menu.

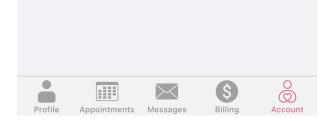




2. Select Set Up Health Data Sharing.

📲 Verizon 奈	1:58 PM	31% 🛃
	Account	
HEALTH APP DATA		
Set up Health Dat	a Sharing 🗲	>
Health Data Sharii	ng Details	>
Your Doctor's View	N	>
Tutorial		>
ONPATIENT ACCOUN	Т	
Your Doctors		>
Manage PIN Code		>
Change Password		>

Log Out



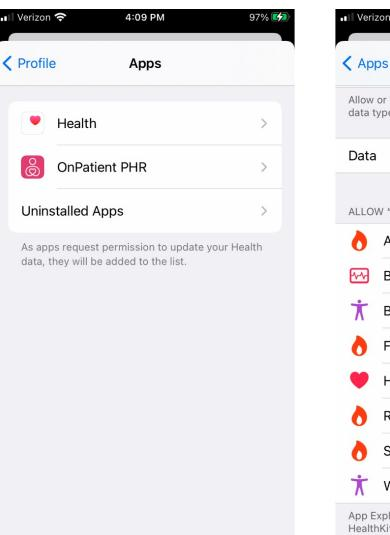
3. Select the profile icon.



4. Select **Apps** in the Privacy section.

OnPatient PHR 💵 🗢 10:28 AM	98% 🗖
	Done
Features	
Health Checklist	>
Health Records	>
Organ Donation	>
Privacy	
Apps	>
Research Studies	>
Devices	>
Export All Health Data	
Health data was last backed up at 9:43 AM. Your health data is saved to iCloud when your iPhone is connected to power and Wi-Fi. Learn more	I

5. Select **OnPatient PHR** and choose the health data you would like to share. Tap**Apps** to return.



•• Veriz	zon 穼 4:09 PM	97% 🛃
< Apr	os OnPatient PHR	
	or disallow "OnPatient PHR" to access al ypes listed here.	l health
Data		>
ALLO	N "ONPATIENT PHR" TO READ DATA:	
Ò	Active Energy	
<u>^</u>	Blood Glucose	
Ť	Body Mass Index	
0	Flights Climbed	
۲	Heart Rate	
0	Resting Energy	
0	Steps	
Ť	Weight	
	xplanation: hKit helps onPatient to track your data.	

6. Under **Health Sharing Data**, you can see the data that has been synced from the device to your OnPatient account.

Verizon 奈	1:58 PM	31% 🗲	📲 Verizon 奈	4:10 PM	98%
	Account	0	K Account	Latest Known Data	(
			Last Sy	nc: April 7, 2021 at 4:10:00	PM EDT
HEALTH APP DAT	A		Body Mass I	ndex t received this data.	1
Set up Health [Data Sharing	>	Weight		r
Health Data Sh	aring Details	>	-	at 12:00:00 AM EDT	
Your Doctor's	•	>	Heart Rate onpatient hasn'	t received this data.	I
Tutorial		>	Blood Gluco onpatient hasn'	Se t received this data.	1
ONPATIENT ACCO	DUNT		Step Count March 13, 2021	at 12:00:00 AM EST	468.0 cou
Your Doctors		>	Flights Clim onpatient hasn'	bed t received this data.	I
Manage PIN Co	ode	>	Resting Calc onpatient hasn'	ories t received this data.	1
Change Passw	ord	>	Active Calor		r
Log Out					
•		0			

7. Under the **Your Doctor's View**, you can see the 30-Day Snapshot. You can turn on or off data access by selecting the Doctor Access Control button.

🖬 Verizon 🗢	1:58 PM Account	31% 🗭	Il Verizon 중		^{о рм} Snapshot	98% 🗭	الا Verizon ເອົາ 4:10 PM 98% ⊮ Solution State
HEALTH APP DATA			Weight Start	End		1 Measure Average	James Smith Ophthalmologist
Set up Health Data		>	132.0 lb High 132.0 lb	 Low 132.0		132.0 lb Std.Dev. 0.0 lb	
Health Data Sharir Your Doctor's View	-	> >	Step Cou	nt		1810.2 count / day	
Tutorial	•	>	Flights C	limbed		3.6 count / day	
ONPATIENT ACCOUN	т						
Your Doctors		>					
Manage PIN Code		>					
Change Password		>					
Log Out							
				Doctor Ac	cess Contro	I	
Profile Appointments	Messages	S O Account	Profile A		sages Billir	g Account	Profile Appointments Messages Billing Account